

#### CREDIT OPINION

12 November 2024

# Update



#### RATINGS

#### Zuercher Kantonalbank

Domicile	Zurich, Switzerland
Long Term CRR	Aaa
Туре	LT Counterparty Risk Rating - Fgn Curr
Outlook	Not Assigned
Long Term Debt	Withdrawn
Туре	Senior Unsecured - Dom Curr
Outlook	Rating(s) WithDrawn
Long Term Deposit	Not Assigned

Please see the <u>ratings section</u> at the end of this report for more information. The ratings and outlook shown reflect information as of the publication date.

#### Contacts

Michael Rohr +49.69.70730.901
Senior Vice President
michael.rohr@moodys.com

Carola Schuler +49.69.70730.766
MD-Banking

carola.schuler@moodys.com

» Contacts continued on last page

# Zuercher Kantonalbank

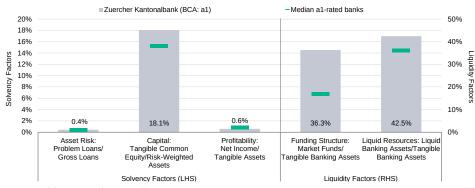
Update to credit analysis after rating affirmation

### **Summary**

Zuercher Kantonalbank's (ZKB) Aaa backed deposit ratings reflect its a1 BCA, three notches of rating uplift from affiliate support derived from the maintenance guarantee provided by the bank's sole owner, the Canton of Zurich, and the application of our Advanced Loss Given Failure (LGF) analysis to its liabilities, which indicates an extremely low loss given failure and results in one notch (rather than three notches) of rating uplift because of the Aaa rating ceiling. We consider ZKB as a domestic systemically important bank and assume that sovereign government support would be forthcoming in case of need, which however does not result in further rating uplift from the bank's Aaa rating level.

ZKB's a1 BCA reflects the bank's solid and highly resilient asset quality, despite some concentration on real-estate activities in the Zurich region. Its strong capital base as well as its existing high loan loss reserves provide additional meaningful protection against adverse developments. Profitability will remain sound and is subject to only very limited volatility, with increasing fee and commission income offsetting weaker net interest income and adding to earnings diversification. The BCA further reflects strong liquid resources, balancing the bank's meaningful exposure to confidence-sensitive market funding. The latter, however, strongly benefits from the full guarantee provided by the Canton of Zurich, which helps ensure uninterrupted access to domestic and international capital markets at very attractive rates owing to the bank's status as a quasi-subsovereign prime issuer. This also results in comparatively low funding costs.

Exhibit 1
Rating Scorecard Zuercher Kantonalbank - Key financial ratios



Source: Moody's Ratings and company filings

# **Credit strengths**

» The Canton of Zurich provides a maintenance guarantee and a deficiency guarantee (fully guaranteeing all of the bank's senior liabilities)

- » Strong capitalisation and further improved profitability metrics
- » Very solid liquidity and strong market access because of the deficiency guarantee balance ZKB's market funding dependence

# **Credit challenges**

- » Growth in the bank's residential mortgage loan portfolio
- » Managing operational risks inherent in the bank's customer-driven trading activities and litigation risks stemming from its significant wealth and asset management operations

#### **Outlook**

» The stable outlook reflects our expectation that the key credit metrics of ZKB, including its liability structure, will remain broadly unchanged. We also do not expect any change in the guarantee framework the canton provides to ZKB.

# Factors that could lead to an upgrade

- » ZKB's senior ratings are already positioned at the highest possible level and cannot be upgraded. An upgrade of the bank's junior senior and subordinated debt ratings could be triggered by additional rating uplift as a result of our Advanced LGF analysis, following significant issuance of instruments ranking below senior unsecured debt, in particular capital instruments. Both liability classes as well as the bank's AT1 ratings could also be upgraded in case the Canton of Zurich creditworthiness improves.
- » A BCA upgrade, although unlikely given its already very high level, could result from a combination of significantly higher profitability and a significant shift towards granular and stable deposit funding while maintaining a very high level of liquid resources.

# Factors that could lead to a downgrade

- » The bank's ratings could be downgraded if the bank's BCA is downgraded or if the canton's creditworthiness deteriorates.
- » The bank's BCA could be downgraded if its asset quality, predominantly from its real estate lending book, would meaningfully deteriorate as indicated by a sustained higher problem loans ratio and significantly lower reserves. In addition, persistently lower capitalisation and profitability levels in conjunction with a weaker liquidity profile could lead to a BCA downgrade.

This publication does not announce a credit rating action. For any credit ratings referenced in this publication, please see the issuer/deal page on https://ratings.moodys.com for the most updated credit rating action information and rating history.

# **Key indicators**

Exhibit 2

Zuercher Kantonalbank (Consolidated Financials) [1]

	06-24 <sup>2</sup>	12-23 <sup>2</sup>	12-22 <sup>2</sup>	12-21 <sup>2</sup>	12-20 <sup>2</sup>	CAGR/Avg. <sup>3</sup>
Total Assets (CHF Billion)	202.6	201.3	199.8	192.1	188.4	2.1 4
Total Assets (USD Billion)	225.4	239.1	215.9	210.2	213.1	1.6 4
Tangible Common Equity (CHF Billion)	14.3	14.3	13.3	12.6	12.6	3.9 <sup>4</sup>
Tangible Common Equity (USD Billion)	16.0	16.9	14.4	13.8	14.2	3.4 4
Problem Loans / Gross Loans (%)		0.4	0.4	0.4	0.5	0.4 5
Tangible Common Equity / Risk Weighted Assets (%)	17.5	18.1	17.4	17.6	18.3	17.8 <sup>6</sup>
Problem Loans / (Tangible Common Equity + Loan Loss Reserve) (%)		3.3	3.1	3.2	3.9	3.4 <sup>5</sup>
Net Interest Margin (%)	0.9	0.9	0.7	0.7	0.7	0.8 5
PPI / Average RWA (%)	1.7	1.9	1.4	1.4	1.3	1.5 <sup>6</sup>
Net Income / Tangible Assets (%)	0.6	0.7	0.5	0.5	0.4	0.6 5
Cost / Income Ratio (%)	57.3	54.5	61.7	63.2	65.2	60.4 <sup>5</sup>
Market Funds / Tangible Banking Assets (%)	35.3	36.3	36.7	38.3	39.5	37.2 <sup>5</sup>
Liquid Banking Assets / Tangible Banking Assets (%)	40.3	42.5	44.7	45.4	46.7	43.9 <sup>5</sup>
Gross Loans / Due to Customers (%)	112.7	110.8	104.3	105.6	104.7	107.6 <sup>5</sup>

<sup>[-]</sup> Further to the publication of our revised methodology in July 2021, only ratios from annual 2020 onwards included in this report reflect the change in analytical treatment of the "high-trigger" Additional Tier 1 instruments. [1] All figures and ratios are adjusted using Moody's standard adjustments. [2] Basel III - fully loaded or transitional phase-in; LOCAL GAAP. [3] May include rounding differences because of the scale of reported amounts. [4] Compound annual growth rate (%) based on the periods for the latest accounting regime. [5] Simple average of periods for the latest accounting regime. [6] Simple average of Basel III periods.

Sources: Moody's Ratings and company filings

#### **Profile**

ZKB is Switzerland's largest cantonal bank, measured by its total assets of CHF202.6 billion as of 30 June 2024. The bank was established in 1870 by the Canton of Zurich, which is still its sole owner and extends to ZKB a maintenance guarantee, according to article 109 of the cantonal constitution. The maintenance guarantee requires the canton to inject capital into ZKB, in case of need, until the canton defaults itself. In addition, the Canton of Zurich provides a deficiency guarantee on the bank's unsubordinated obligations, as stipulated in the Cantonal Banking Act.

ZKB operates on a universal banking model, providing financial services to retail, corporate, and institutional clients in the Canton of Zurich, including financing, investment and asset management, trading and capital markets services, payment transactions, and debit and credit cards. The bank has a very strong position in the Canton of Zurich, and a 9.3% share of total Swiss domestic banking assets as of 30 June 2024. The bank also distributes its products and services through representative offices in China, India, Singapore, and Brazil. Employing more than 5,600 staff, ZKB was classified a domestic systemically important institution by the Swiss National Bank (SNB) in November 2013.

For more information, please see ZKB's <u>Issuer Profile</u> and our <u>Swiss Banking System Profile</u>.

#### Weighted Macro Profile of Strong (+)

ZKB is focused on the Swiss market and its Weighted Macro Profile is therefore Strong (+), in line with the Macro Profile of Switzerland. The bank also has limited operations in the EU and other countries.

#### **Detailed credit considerations**

# ZKB's asset quality is good, with strong coverage providing protection from sector concentrations in real estate and tail risks in its asset management activities

We assign an a1 Asset Risk score, positioned three notches below the aa1 initial score. The assigned score captures ZKB's strong asset quality, as reflected in its low level of nonperforming loans, its extremely strong coverage levels and tail risks stemming from its significant wealth and asset management operations.

As of 30 June 2024, ZKB's residential and commercial mortgage book stood at CHF103.1 billion (51% of the bank's total assets), rendering the bank susceptible to a significant slowdown in the Zurich and Swiss housing markets or a prolonged period of weaker economic growth in Switzerland. The risks related to a potential slowdown are mitigated by the bank's solid capital buffers and an outstandingly strong coverage ratio of 133.5% as of the end of 2023, providing a very solid buffer against adverse developments, both shielding profitability and capital metrics. Finally, the bank's loan book is highly granular and has limited exposure to the high-end luxury segments within the retail residential mortgage market.

ZKB has positioned itself as one of the larger providers of wealth and asset management offerings, both nationally and internationally. The bank had total client assets under management of CHF488.7 billion as of the end of June 2024, up CHF37.9 billion compared with the previous year, mainly market-performance related, and displaying solid net new money of CHF10 billion. ZKB's private banking operations will continue to be accompanied by certain execution as well as litigation, operational and reputational risks inherent to these activities.

Exhibit 3
ZKB's asset quality is excellent and potential risks are covered by very high loan loss reserves

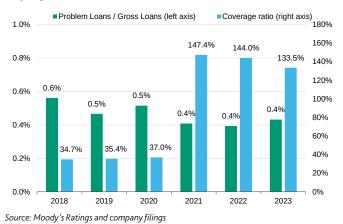
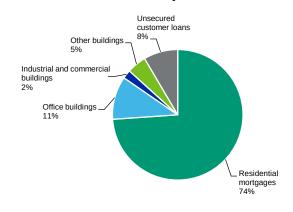


Exhibit 4

ZKB's loan book largely consists of residential mortgages

Total loan book: CHF113 billion as of year-end 2023



Source: Moody's Ratinas and company filinas

#### ZKB's solid capitalisation provides a strong buffer against adverse developments

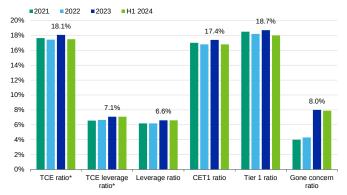
Our aa2 assigned Capital score, in line with the initial score, reflects ZKB's solid capitalisation levels as well as our expectation of broadly stable capital ratios in the future, as increases in risk-weighted assets are expected to be offset by retained earnings.

ZKB's capitalisation remains solid, providing a good buffer against rising regulatory minima because of the bank's role as a domestic systemically important bank<sup>1</sup>. The position is accompanied by a regulatory leverage ratio of 6.6%, also well above the 4.5% requirement for systemically important banks. We expect the bank's capitalisation to remain stable at least, profit retention should balance potential growth in risk weighted assets.

Further, the bank's sole owner, the Canton of Zurich provides a dotation capital frame of CHF3.4 billion. Of this capital frame, CHF2.4 billion has been drawn by ZKB and the remaining dotation capital of CHF1.0 billion is dedicated in full to the emergency planning of the bank, making the dotation capital reserve eligible as gone concern capital. As a consequence, the related amount can only be called by order of the Swiss Financial Market Supervisory Authority (FINMA) or by a person in charge of the restructuring designated

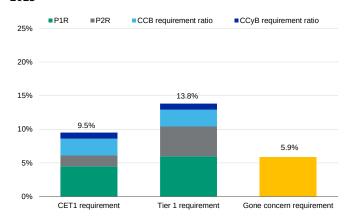
by FINMA. Furthermore, we expect the canton to provide further capital support in the unlikely scenario that the bank's solvability is significantly strained.

Exhibit 5
ZKB comfortably exceeds its capital requirements



TCE = Tangible Common Equity (Moody's calculation; excludes high-trigger Additional Tier 1 instruments for all periods); CET1 = Common Equity Tier 1 Source: Moody's Ratings and company filings

# Exhibit 6 ZKB's capital requirements as a percentage of RWA as of year-end 2023



P1R = Pillar 1 requirement; P2R = Pillar 2 requirement; CCoB = Capital conservation buffer requirement; CCyB = Countercyclical capital buffer requirement

Source: Moody's Ratings and company filings

#### ZKB's diversified and stable earnings support its capital generation capacity

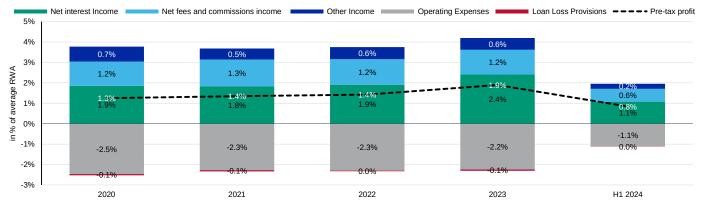
We assign a baa1 Profitability score, one notch above the initial score, reflecting the bank's 0.5% average net income to tangible assets ratio during the 2020 to 2023 period and the bank's track record of very stable returns. While the return on assets has improved to 0.7% in 2023, we expect that in 2024 and beyond, profitability might soften slightly again.

In 2023, profitability improved significantly, aided by higher interest rates. However, in 2024 and potentially beyond, the bank's profitability and, hence, its return on assets might soften, mainly owing to deposits potentially repricing faster than the aggregate loan book, thereby exerting strain on net interest income; the SNB carry trade income declining; and markets potentially being less constructive due to rising geopolitical risks. These risks are at least partially offset by the positive effects the acquisition of asset manager Swisscanto has had on ZKB's revenue mix, lifting the bank's proportion of fee and commission income. Additionally, the onboarding of new clients following the failure of Credit Suisse has contributed favorably to the bank's asset growth. These client assets are expected to bolster the bank's earnings in the future.

In H1 2024, ZKB reported significantly lower net profit of CHF600.7million, down more than 11.3% year-over-year, driven by lower interest income (-7.6%) and a decrease in trading income (-29.6%) resulting from higher interest rates on sight and particular term deposits and a lower performance from trading in bonds. The 7.1% year-on-year increase in net fee and commission income partially compensated this decline but could not fully offset it, leading to an overall decrease of revenues by 7.5% to CHF1.6 billion as of 30 June 2024.

Exhibit 7

ZKB's large share of fee and commission income diversifies its earnings stream



Source: Moody's Ratings and company filings

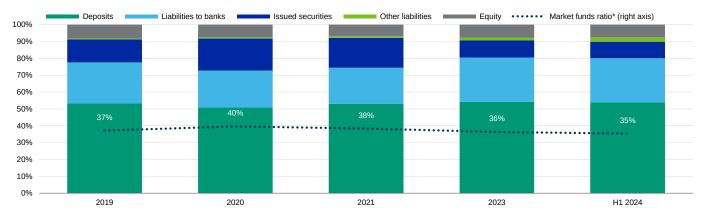
# ZKB's exposure to wholesale funding sources is high, but mitigated by the guarantee

The assigned a1 Funding Structure score, seven notches above the ba2 initial score, reflects the guarantee provided by the canton on ZKB's senior obligations, which results in the bank being regarded as a safe haven in times of market turmoil.

ZKB's market funding dependence has declined back to average levels after the phasing out of numerous central bank instruments during the coronavirus pandemic leading to a higher take-up of central bank funding. With repo and interbank liabilities of CHF49.9 billion as of 30 June 2024, compared to CHF49.5 billion at the end of December 2023, ZKB is a net borrower in the interbank market and is a frequent bond issuer. Both the bank's interbank liability structure and its market funding benefit from the guarantee provided by the canton.

As of year-end 2023, ZKB's market funding also consisted of CHF7.5 billion of senior unsecured bond issuances, CHF11.6 billion of covered bonds (sourced via the Pfandbriefzentrale of the Swiss cantonal banks), CHF4.0 billion of structured notes, CHF5.7 billion of trading and derivative liabilities, and CHF1.5 billion of issued bail-in bonds, which is junior senior unsecured debt that counts towards the bank's gone-concern capital requirement. However, the primary funding source for ZKB was its CHF101.7 billion customer deposit base, which decreased by CHF1.8 billion from year-end 2022 with a higher demand in certificate deposits, resulting in a loan-to-deposit ratio of 111% as of year-end 2023.

Exhibit 8
ZKB's market funding reliance remains elevated, but is mostly mitigated by the deficiency guarantee



Market funds ratio = Market funds/tangible banking assets. Source: Moody's Ratings and company filings

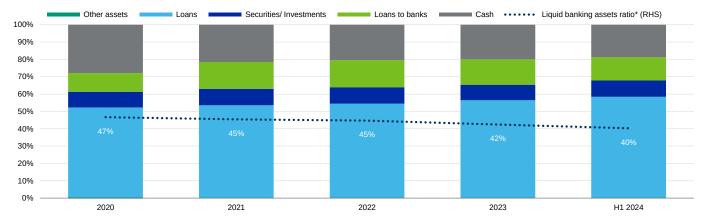
#### ZKB benefits from a highly liquid balance sheet

Our aa3 assigned Liquid Resources score takes into account ZKB's highly liquid balance sheet, but also the bank's conservative liquidity management in the context of its high share of wholesale funding displaying moderate outflow risks. In addition, the bank has leeway to issue additional covered bonds at short notice to source additional liquidity from the SNB if required.

As a share of tangible banking assets, ZKB's liquid banking assets stood at 40.3% as of 30 June 2024, compared to 42.5% in December 2023, exceeding the bank's market funding ratio of 35.3%. While liquidity has declined somewhat, it remains very strong, particular on back of the term structure of the market funding and the available guarantees, both limiting refinancing risks.

As of year-end 2023, ZKB's CHF85.5 billion of liquid banking assets were comprised of CHF39.7 billion of cash and central bank deposits, CHF29.1 billion of interbank and other financial institution assets, CHF11.9 billion of trading assets, and CHF2.7 billion of repoeligible liquid securities as of 31 December 2023. With the SNB carry trade opportunity having vanished with higher rates and a change in the SNB's renumeration policy for banks' sight deposits, the incentives to hold high liquid reserves were reduced further. At the same time, stricter liquidity requirements for systemically important banks in Switzerland that came into effect on 1 January 2024 support ZKB's Liquidity Coverage Ratio (LCR), which stood at 147% on average at the end of 2023. Furthermore, ZKB's Net Stable Funding Ratio (NSFR) reached 117% as of year-end 2023.

Exhibit 9 **ZKB's balance sheet remains highly liquid** 



Liquid banking assets ratio = Liquid banking assets/tangible banking assets. Source: Moody's Ratings and company filings

#### **ESG** considerations

Zuercher Kantonalbank's ESG credit impact score is CIS-2

Exhibit 10
ESG credit impact score



Source: Moody's Ratings

ZKB's CIS-2 indicates that ESG considerations do not have a material impact on the current rating.

Exhibit 11

#### ESG issuer profile scores



Source: Moody's Ratings

#### **Environmental**

ZKB faces moderate exposure to environmental risks primarily because of its portfolio exposure to carbon transition risk as a mostly regional banking group. In line with its peers, ZKB is facing mounting business risks and stakeholder pressure to meet broader carbon transition goals. Carbon transition risks relate mostly to its corporate loan book, which represents about a quarter of the bank's lending portfolio, with the remainder comprising residential real estate.

#### **Social**

ZKB faces moderate social risks related to customer relations and associated regulatory risks, litigation exposure, and high compliance standards. These risk exposures emerge primarily from its retail as well as its wealth and asset management operations and they are mitigated by the bank's developed policies and procedures. Furthermore, the bank's long track record of handling sensitive customer data as well as technology solutions and organizational measures to prevent data breaches and business disruption help to manage high cyber and personal data risks.

#### Governance

ZKB faces low governance risks, and its risk management, policies and procedures are in line with industry practices, and commensurate with its universal banking model. Also, despite the fact that the bank is fully owned by the Canton of Zurich, all the members of its board of directors are considered independent.

ESG Issuer Profile Scores and Credit Impact Scores for the rated entity/transaction are available on Moodys.com. In order to view the latest scores, please click <a href="https://example.com/here">here</a> to go to the landing page for the entity/transaction on MDC and view the ESG Scores section.

## **Support and structural considerations**

#### Affiliate support

ZKB benefits from parental support from the Canton of Zurich. Parental support materially reduces the probability of default, as it would be available to stabilise a distressed bank and not just compensate for losses in resolution.

We consider an "affiliate-backed" level of support, given the maintenance guarantee the Canton of Zurich extends to ZKB. The maintenance guarantee requires the canton to inject capital into ZKB, in case of need, until the canton defaults itself. Parental support provides three notches of rating uplift from the a1 BCA, leading to an aa1 Adjusted BCA.

#### Loss Given Failure analysis

ZKB is subject to Swiss banking regulations, which we consider an operational resolution regime. We therefore apply our Advanced LGF analysis, which takes into consideration the risks faced by the different debt and deposit classes across the liability structure at failure. In our Advanced LGF analysis, we apply our standard assumptions, but assign a 100% probability to deposits being preferred to senior unsecured debt, thereby reflecting depositor preference by law in Switzerland.

ZKB's senior unsecured debt includes structured products, which are a potentially more volatile funding source. The amount incorporated in our Advanced LGF analysis is the lower of the last reported or three-year average structured product volume and we assume a 50% run-off prior to failure. Structured products issued by Zuercher Kantonalbank Finance (Guernsey) Ltd. are out of scope

for our Advanced LGF analysis, since we believe that the Swiss regulator FINMA would have no bail-in powers over this entity. The results of our Advanced LGF analysis are:

- » For junior deposits, our Advanced LGF analysis indicates an extremely low loss given failure, leading to one notch (rather than three notches) of rating uplift (because of the Aaa rating ceiling) from the bank's aa1 Adjusted BCA, resulting in a aaa Preliminary Rating Assessment.
- » For senior unsecured debt, from which ZKB's backed issuer ratings are derived, our Advanced LGF analysis indicates a low loss given failure, leading to one notch of rating uplift from the bank's aa1 Adjusted BCA, resulting in a aaa Preliminary Rating Assessment.
- » For junior senior unsecured and subordinated debt, our Advanced LGF analysis indicates a high loss given failure, leading us to position their Preliminary Rating Assessments at aa2, one notch below the aa1 Adjusted BCA.

#### **Government support**

We assess the probability of sovereign support for ZKB's senior obligations in a stress scenario to be moderate because of the bank's high national market shares in key banking products and its relative importance to Switzerland's banking system. However, since the Canton of Zurich must provide support to ZKB prior to failure because of the maintenance guarantee and given the uplift provided by our Advanced LGF analysis for the bank's senior obligations, ZKB's senior ratings do not benefit from further sovereign government support.

# Methodology and scorecard

### Methodology

The principal methodology we used in rating ZKB was our **Banks Methodology**, published in March 2024.

#### **About Moody's Bank Scorecard**

Our Bank Scorecard is designed to capture, express and explain in summary form our Rating Committee's judgment. When read in conjunction with our research, a fulsome presentation of our judgment is expressed. As a result, the output of our scorecard may materially differ from that suggested by raw data alone (though it has been calibrated to avoid the frequent need for strong divergence). The scorecard output and the individual scores are discussed in rating committees and may be adjusted up or down to reflect conditions specific to each rated entity.

# Rating methodology and scorecard factors

Exhibit 12

**Rating Factors** 

Macro Factors						
Weighted Macro Profile Strong +	100%					
Factor	Historic Ratio	Initial Score	Expected Trend	Assigned Score	Key driver #1	Key driver #2
Solvency						
Asset Risk						
Problem Loans / Gross Loans	0.4%	aa1		a1	Quality of assets	Sector concentration
Capital						
Tangible Common Equity / Risk Weighted Assets (Basel III - transitional phase-in)	17.5%	aa2		aa2	Expected trend	Risk-weighted capitalisation
Profitability						
Net Income / Tangible Assets	0.6%	baa2		baa1	Return on assets	Expected trend
Combined Solvency Score		aa3		a1		
Liquidity						
Funding Structure						
Market Funds / Tangible Banking Assets	36.3%	ba2		a1	Extent of market funding reliance	Market funding quality
Liquid Resources						
Liquid Banking Assets / Tangible Banking Assets	42.5%	aa3		aa3	Stock of liquid assets	Quality of liquid assets
Combined Liquidity Score		baa2		a1		
Financial Profile				a1		
Qualitative Adjustments				Adjustment		
Business Diversification				0		
Opacity and Complexity				0		
Corporate Behavior				0		
Total Qualitative Adjustments				0		
Sovereign or Affiliate constraint				-		
BCA Scorecard-indicated Outcome - Range				aa3 - a2		
Assigned BCA				a1		
Affiliate Support notching				-		
Adjusted BCA				aa1		

Balance Sheet	in-scope	% in-scope	at-failure	% at-failure	
	(CHF Million)		(CHF Million)		
Other liabilities	77,184	38.9%	88,251	44.5%	
Deposits	100,228	50.5%	90,005	45.4%	
Preferred deposits	74,169	37.4%	70,460	35.5%	
Junior deposits	26,059	13.1%	19,545	9.9%	
Equity	5,952	3.0%	5,952	3.0%	
Total Tangible Banking Assets	183,364	100.0%	198,400	100.0%	

Debt Class	De Jure w	aterfall	De Facto v	vaterfall	Notching		LGF	Assigned	Additional Preliminary	
	Instrument volume + c		Instrument on volume + o		De Jure	De Facto	Notching Guidance		Notching	Rating Assessment
	subordination	1	subordination	n			vs. Adjusted BCA			
Counterparty Risk Rating	10.2%	10.2%	10.2%	10.2%	2	2	1	1	0	aaa
Counterparty Risk Assessment	10.2%	10.2%	10.2%	10.2%	3	3	1	1	0	aaa (cr)
Deposits	20.0%	10.2%	20.0%	10.2%	3	3	1	1	0	aaa
Senior unsecured bank debt	10.2%	4.7%	10.2%	4.7%	1	1	1	-	-	-
Junior senior unsecured bank debt	4.7%	3.8%	4.7%	3.8%	-1	-1	-1	-1	0	aa2
Dated subordinated bank debt	3.8%	3.5%	3.8%	3.5%	-1	-1	-1	-1	0	aa2
Non-cumulative bank preference share:	s 3.5%	3.0%	3.5%	3.0%	-1	-1	-1	-1	-2	a1

Instrument Class	Loss Given Failure notching	Additional notching	Preliminary Rating Assessment	Government Support notching	Local Currency Rating	Foreign Currency Rating
Counterparty Risk Rating	1	0	aaa	0	Aaa	
Counterparty Risk Assessment	1	0	aaa (cr)	0		
Deposits	1	0	aaa	0	Aaa	Aaa
Senior unsecured bank debt	-	-	-	0	Aaa	Aaa
Junior senior unsecured bank debt	-1	0	aa2	0	Aa2	Aa2
Dated subordinated bank debt	-1	0	aa2	0		Aa2
Non-cumulative bank preference shares	-1	-2	a1	0	A1 (hyb)	

<sup>[1]</sup> Where dashes are shown for a particular factor (or sub-factor), the score is based on non-public information.

Source: Moody's Ratings

# **Ratings**

Exhibit 13

Category	Moody's Rating
UERCHER KANTONALBANK	
Outlook	Stable
Bkd Bank Deposits	Aaa/P-1
Baseline Credit Assessment	a1
Adjusted Baseline Credit Assessment	aa1
Bkd Issuer Rating	Aaa
Junior Senior Unsecured	Aa2
Subordinate	Aa2
Pref. Stock Non-cumulative -Dom Curr	A1 (hyb)
ource: Moody's Ratings	

## **Endnotes**

1 As of January 2019, new gone concern capital requirements, equal to 40% of the going concern capital requirements for domestic systemically important banks such as ZKB came into effect, phasing in until January 2026. Moreover, in September 2019, FINMA levied additional gone concern capital requirements on ZKB, which will also phase in and result in a total gone concern capital requirement of 7.9% of RWA in 2026

© 2024 Moody's Corporation, Moody's Investors Service, Inc., Moody's Analytics, Inc. and/or their licensors and affiliates (collectively, "MOODY'S"). All rights reserved. CREDIT RATINGS ISSUED BY MOODY'S CREDIT RATINGS AFFILIATES ARE THEIR CURRENT OPINIONS OF THE RELATIVE FUTURE CREDIT RISK OF ENTITIES, CREDIT COMMITMENTS, OR DEBT OR DEBT-LIKE SECURITIES, AND MATERIALS, PRODUCTS, SERVICES AND INFORMATION PUBLISHED OR OTHERWISE MADE AVAILABLE BY MOODY'S (COLLECTIVELY, "MATERIALS") MAY INCLUDE SUCH CURRENT OPINIONS. MOODY'S DEFINES CREDIT RISK AS THE RISK THAT AN ENTITY MAY NOT MEET ITS CONTRACTUAL FINANCIAL OBLIGATIONS AS THEY COME DUE AND ANY ESTIMATED FINANCIAL LOSS IN THE EVENT OF DEFAULT OR IMPAIRMENT. SEE APPLICABLE MOODY'S RATING SYMBOLS AND DEFINITIONS PUBLICATION FOR INFORMATION ON THE TYPES OF CONTRACTUAL FINANCIAL OBLIGATIONS ADDRESSED BY MOODY'S CREDIT RATINGS. CREDIT RATINGS DO NOT ADDRESS ANY OTHER RISK, INCLUDING BUT NOT LIMITED TO: LIQUIDITY RISK, MARKET VALUE RISK, OR PRICE VOLATILITY. CREDIT RATINGS, NON-CREDIT ASSESSMENTS ("ASSESSMENTS"), AND OTHER OPINIONS INCLUDED IN MOODY'S MATERIALS ARE NOT STATEMENTS OF CURRENT OR HISTORICAL FACT. MOODY'S MATERIALS MAY ALSO INCLUDE QUANTITATIVE MODEL-BASED ESTIMATES OF CREDIT RISK AND RELATED OPINIONS OR COMMENTARY PUBLISHED BY MOODY'S ANALYTICS, INC. AND/OR ITS AFFILIATES. MOODY'S CREDIT RATINGS, ASSESSMENTS, OTHER OPINIONS AND MATERIALS DO NOT CONSTITUTE OR PROVIDE INVESTMENT OR FINANCIAL ADVICE, AND MOODY'S CREDIT RATINGS, ASSESSMENTS, OTHER OPINIONS AND MATERIALS ARE NOT AND DO NOT PROVIDE RECOMMENDATIONS TO PURCHASE, SELL, OR HOLD PARTICULAR SECURITIES. MOODY'S CREDIT RATINGS, ASSESSMENTS, OTHER OPINIONS AND MATERIALS DO NOT COMMENT ON THE SUITABILITY OF AN INVESTMENT FOR ANY PARTICULAR INVESTOR. MOODY'S ISSUES ITS CREDIT RATINGS, ASSESSMENTS AND OTHER OPINIONS AND PUBLISHES OR OTHERWISE MAKES AVAILABLE ITS MATERIALS WITH THE EXPECTATION AND UNDERSTANDING THAT EACH INVESTOR WILL, WITH DUE CARE, MAKE ITS OWN STUDY AND EVALUATION OF EACH SECURITY THAT IS UNDER CONSIDERATION FOR PURCHASE, HOLDING, OR SALE.

MOODY'S CREDIT RATINGS, ASSESSMENTS, OTHER OPINIONS, AND MATERIALS ARE NOT INTENDED FOR USE BY RETAIL INVESTORS AND IT WOULD BE RECKLESS AND INAPPROPRIATE FOR RETAIL INVESTORS TO USE MOODY'S CREDIT RATINGS, ASSESSMENTS, OTHER OPINIONS OR MATERIALS WHEN MAKING AN INVESTMENT DECISION. IF IN DOUBT YOU SHOULD CONTACT YOUR FINANCIAL OR OTHER PROFESSIONAL ADVISER.

ALL INFORMATION CONTAINED HEREIN IS PROTECTED BY LAW, INCLUDING BUT NOT LIMITED TO, COPYRIGHT LAW, AND NONE OF SUCH INFORMATION MAY BE COPIED OR OTHERWISE REPRODUCED, REPACKAGED, FURTHER TRANSMITTED, TRANSFERRED, DISSEMINATED, REDISTRIBUTED OR RESOLD, OR STORED FOR SUBSEQUENT USE FOR ANY SUCH PURPOSE, IN WHOLE OR IN PART, IN ANY FORM OR MANNER OR BY ANY MEANS WHATSOEVER, BY ANY PERSON WITHOUT MOODY'S PRIOR WRITTEN CONSENT. FOR CLARITY, NO INFORMATION CONTAINED HEREIN MAY BE USED TO DEVELOP, IMPROVE, TRAIN OR RETRAIN ANY SOFTWARE PROGRAM OR DATABASE, INCLUDING, BUT NOT LIMITED TO, FOR ANY ARTIFICIAL INTELLIGENCE, MACHINE LEARNING OR NATURAL LANGUAGE PROCESSING SOFTWARE, ALGORITHM, METHODOLOGY AND/OR MODEL.

MOODY'S CREDIT RATINGS, ASSESSMENTS, OTHER OPINIONS AND MATERIALS ARE NOT INTENDED FOR USE BY ANY PERSON AS A BENCHMARK AS THAT TERM IS DEFINED FOR REGULATORY PURPOSES AND MUST NOT BE USED IN ANY WAY THAT COULD RESULT IN THEM BEING CONSIDERED A BENCHMARK.

All information contained herein is obtained by MOODY'S from sources believed by it to be accurate and reliable. Because of the possibility of human or mechanical error as well as other factors, however, all information contained herein is provided "AS IS" without warranty of any kind. MOODY'S adopts all necessary measures so that the information it uses in assigning a credit rating is of sufficient quality and from sources MOODY'S considers to be reliable including, when appropriate, independent third-party sources. However, MOODY'S is not an auditor and cannot in every instance independently verify or validate information received in the credit rating process or in preparing its Materials.

To the extent permitted by law, MOODY'S and its directors, officers, employees, agents, representatives, licensors and suppliers disclaim liability to any person or entity for any indirect, special, consequential, or incidental losses or damages whatsoever arising from or in connection with the information contained herein or the use of or inability to use any such information, even if MOODY'S or any of its directors, officers, employees, agents, representatives, licensors or suppliers is advised in advance of the possibility of such losses or damages, including but not limited to: (a) any loss of present or prospective profits or (b) any loss or damage arising where the relevant financial instrument is not the subject of a particular credit rating assigned by MOODY'S.

To the extent permitted by law, MOODY'S and its directors, officers, employees, agents, representatives, licensors and suppliers disclaim liability for any direct or compensatory losses or damages caused to any person or entity, including but not limited to by any negligence (but excluding fraud, willful misconduct or any other type of liability that, for the avoidance of doubt, by law cannot be excluded) on the part of, or any contingency within or beyond the control of, MOODY'S or any of its directors, officers, employees, agents, representatives, licensors or suppliers, arising from or in connection with the information contained herein or the use of or inability to use any such information.

NO WARRANTY, EXPRESS OR IMPLIED, AS TO THE ACCURACY, TIMELINESS, COMPLETENESS, MERCHANTABILITY OR FITNESS FOR ANY PARTICULAR PURPOSE OF ANY CREDIT RATING, ASSESSMENT, OTHER OPINION OR INFORMATION IS GIVEN OR MADE BY MOODY'S IN ANY FORM OR MANNER WHATSOEVER.

Moody's Investors Service, Inc., a wholly-owned credit rating agency subsidiary of Moody's Corporation ("MCO"), hereby discloses that most issuers of debt securities (including corporate and municipal bonds, debentures, notes and commercial paper) and preferred stock rated by Moody's Investors Service, Inc. have, prior to assignment of any credit rating, agreed to pay to Moody's Investors Service, Inc. for credit ratings opinions and services rendered by it. MCO and Moody's Investors Service also maintain policies and procedures to address the independence of Moody's Investors Service credit ratings and credit rating processes. Information regarding certain affiliations that may exist between directors of MCO and rated entities, and between entities who hold credit ratings from Moody's Investors Service, Inc. and have also publicly reported to the SEC an ownership interest in MCO of more than 5%, is posted annually at <a href="https://www.moodys.com">www.moodys.com</a> under the heading "Investor Relations — Corporate Governance — Charter Documents - Director and Shareholder Affiliation Policy"

Moody's SF Japan K.K., Moody's Local AR Agente de Calificación de Riesgo S.A., Moody's Local BR Agência de Classificação de Risco LTDA, Moody's Local MX S.A. de C.V, I.C.V., Moody's Local PE Clasificadora de Riesgo S.A., and Moody's Local PA Calificadora de Riesgo S.A. (collectively, the "Moody's Non-NRSRO CRAs") are all indirectly wholly-owned credit rating agency subsidiaries of MCO. None of the Moody's Non-NRSRO CRAs is a Nationally Recognized Statistical Rating Organization.

Additional terms for Australia only: Any publication into Australia of this document is pursuant to the Australian Financial Services License of MOODY'S affiliate, Moody's Investors Service Pty Limited ABN 61 003 399 657AFSL 336969 and/or Moody's Analytics Australia Pty Ltd ABN 94 105 136 972 AFSL 383569 (as applicable). This document is intended to be provided only to "wholesale clients" within the meaning of section 761G of the Corporations Act 2001. By continuing to access this document from within Australia, you represent to MOODY'S that you are, or are accessing the document as a representative of, a "wholesale client" and that neither you nor the entity you represent will directly or indirectly disseminate this document or its contents to "retail clients" within the meaning of section 761G of the Corporations Act 2001. MOODY'S credit rating is an opinion as to the creditworthiness of a debt obligation of the issuer, not on the equity securities of the issuer or any form of security that is available to retail investors.

Additional terms for India only: Moody's credit ratings, Assessments, other opinions and Materials are not intended to be and shall not be relied upon or used by any users located in India in relation to securities listed or proposed to be listed on Indian stock exchanges.

Additional terms with respect to Second Party Opinions (as defined in Moody's Investors Service Rating Symbols and Definitions): Please note that a Second Party Opinion ("SPO") is not a "credit rating". The issuance of SPOs is not a regulated activity in many jurisdictions, including Singapore. JAPAN: In Japan, development and provision of SPOs fall under the category of "Ancillary Businesses", not "Credit Rating Business", and are not subject to the regulations applicable to "Credit Rating Business" under the Financial Instruments and Exchange Act of Japan and its relevant regulation. PRC: Any SPO: (1) does not constitute a PRC Green Bond Assessment as defined under any relevant PRC laws or regulations; (2) cannot be included in any registration statement, offering circular, prospectus or any other documents submitted to the PRC regulatory authorities or otherwise used to satisfy any PRC regulatory disclosure requirement; and (3) cannot be used within the PRC for any regulatory purpose or for any other purpose which is not permitted under relevant PRC laws or regulations. For the purposes of this disclaimer, "PRC" refers to the mainland of the People's Republic of China, excluding Hong Kong, Macau and Taiwan.

REPORT NUMBER

1405340

**Financial Institutions** Moody's Ratings

#### Contacts

Sarah Sorek Senior Ratings Associate sarah.sorek@moodys.com

+49.69.70732.116

#### **CLIENT SERVICES**

1-212-553-1653 Americas Asia Pacific 852-3551-3077 81-3-5408-4100 Japan EMEA 44-20-7772-5454